ONCOSIL MEDICAL (OSL-AU)

STOCKREPORTS+ STOCK RATINGS SUMMARY

Pharma. & Med. Research / Biotech & Med. Research / Biotech & Med. Research

Report Date: November 11, 2015

Score Averages

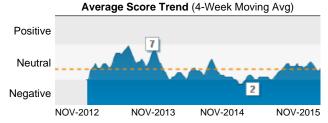
Last Close Avg Daily Vol 52-Week High Trailing PE Annual Div ROE LTG Forecast 1-Mo Return 0.17 (AUD) 1.8M -35.0% 0.19 3.0% 11 November, 2015 Market Cap 52-Week Low Forward PE Dividend Yield Annual Rev Inst Own 3-Mo Return AUSTRALIAN Exchange 0.07 0M 2.7% 47.8% 65M

AVERAGE SCORE

NEUTRAL OUTLOOK: OSL's current score is relatively in-line with the market.







Peers	-6M	-3M	-1M	-1W	Current	1Y Trend
ADO	1	3	5	4	5	
OBJ	5	6	6	6	5	
OSL	4	4	4	4	5	
NRT	5	3	3	3	4	
BLT	4	6	3	3	3	

HIGHLIGHTS

- The score for Oncosil Medical reached 5 this week, its best value over the past year.
- The recent change in Average Score was due to relative changes in other companies within the market as a comparison, even though the underlying component scores did not improve for this company.

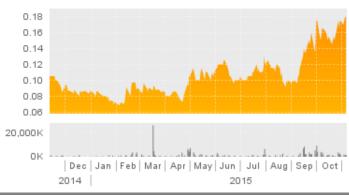
THOMSON REUTERS I/B/E/S MEAN



Mean recommendation from all analysts covering the company on a standardized 5-point scale.



PRICE AND VOLUME CHARTS



1-Year Return: 47.8%



BUSINESS SUMMARY

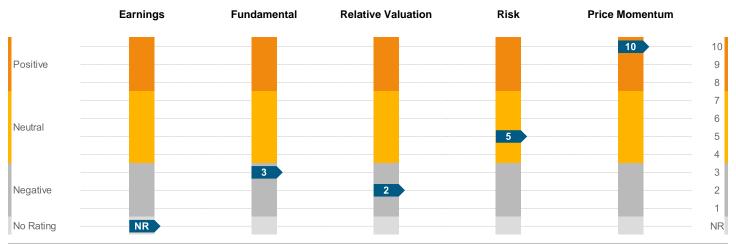
Oncosil Medical Limited is an Australia-based biotechnology development company focused on the radiotherapy technology for the treatment of cancer. The Company's core technology includes the application of radioactive phosphorus (P32) to patients to control tumor growth. The Company along with a German radio pharmaceutical and nuclear medicine company, Eckert & Ziegler, is engaged in the manufacture of OncoSil. Its lead product OncoSil is a class III implantable nuclear medical device that emits radiation locally into a tumor and is in late stage clinical research. OncoSil is a bio-silica P32 (phosphorus) pure beta emitter with the potential to be used medically as a brachytherapy treatment to control tumor growth. OncoSil device delivers localized beta radiation and is used in other solid tumors outside of pancreatic cancer. The Company's subsidiaries include Enigma Therapeutics Limited, United Kingdom; OncoSil Medical Germany GmbH, Germany, and OncoSil Medical US Inc., United States.

Report Date: November 11, 2015

INDICATOR COMPONENTS



The **AVERAGE SCORE** combines the quantitative analysis of five widely-used investment decision making tools: Earnings, Fundamental, Relative Valuation, Risk, and Price Momentum. A simple average of the underlying component ratings is normally distributed to rank stocks on a 1-10 scale (10 being awarded to the most favorable). These factors may be evaluated differently using alternative methodologies and the importance of individual factors varies across industries, market capitalization and investment styles. Additional criteria should always by used to evaluate a stock.



PEER ANALYSIS Currency in A										y in AUD		
		PRICE MOMENTUM			VALUATION		FUNDAMENTAL		ANALYSTS			
Average Score	Ticker	Price (11/11/15)	1-Mo Return	3-Mo Return	1-Yr Return	Market Cap	Trailing PE	Forward PE	Dividend Yield	Net Margin	LTG I/B/E/S Forecast Mean	# of Analysts
4	SPL	0.74	-2.0%	8.0%	23.3%	232M				-1117%	Buy	3
7	VLA	0.66	6.5%	-2.9%	127.6%	125M				-142.7%	Buy	3
3	PRR	0.05	-12.3%	8.7%	31.6%	107M				-1536%		
5	OBJ	0.05	-3.6%	-26.0%	-43.2%	92M				-155.3%		
5	ADO	0.09	-12.0%	-12.0%	-23.5%	80M				-907.3%		
5	OSL	0.17	3.0%	47.8%	47.8%	65M				-1891%	Strong Buy	2
4	NRT	0.14	-6.7%	-24.3%	17.7%	64M				-7997%		
3	BLT	0.41	-14.6%	-46.8%	-51.5%	62M		0.9		-338.6%	Buy	1
3	PBT	0.12	-11.5%	-23.3%	-42.5%	61M				-3328%		
4	PNV	0.15	0.0%	45.0%	52.6%	59M				-925.6%		
5	AVH	0.10	-17.4%	26.7%	-5.0%	56M				-258.4%		
4.4	Average	0.24	-6.4%	0.1%	12.3%	91M		0.9		-1691%	Buy	2.3

PEER COMPANIES SPL Starpharma Holdings NRT Novogen VLA Viralytics **BLT** Benitec Biopharma PRR Prima BioMed PBT Prana Biotechnology OBJ PNV OBJ Polynovo ADO Anteo Diagnostics AVH Avita Medical